

REGENCY-FIRE.COM

# OUTDOOR GAS FIREPLACES

At Regency, our past 40 years have been focused on providing a high level of service while building high-quality and reliable products that our customers can enjoy for years to come.

### **HIGH-QUALITY**

Producing a high-quality product has been at the very heart of what we do from when that very first stove rolled off the production line over 40 years ago to today. We are ever-focused on producing quality products for our customers that will last for years to come.

### **BEST WARRANTY**

A fireplace should be reliable and should work right the first time it is used, and the 1,000<sup>th</sup>. A core part of our business is making sure that we are building long-lasting, durable, high-quality products; we back-up that commitment with the industry's best warranty on all our products.

### **COST-EFFICIENT**

Enjoy the outdoors longer. Controllable zone heating allows you to extend your patio season earlier in the spring and later into the fall. Enjoy your patio all night long with Regency's outdoor gas fireplaces.

## Why Regency? Because it's more than a fireplace!



## TABLE OF CONTENTS

04	Regency Plateau® Firetable <b>PTO30CFT</b>
06 08	Regency Horizon™ Outdoor Gas Fireplaces <b>HZ042</b> <b>HZ060</b>
10 12	Regency Plateau® Gas Burners PTO30 PTO50
14	Design Choices & Options
16	Specifications





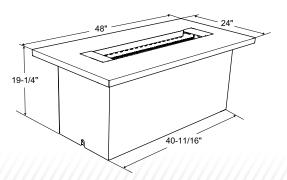
## **REGENCY PLATEAU® FIRETABLE**

# PTO30CFT Coffee Firetable

### LINGER OUTDOORS LONGER... IN STYLE

Regency's versatile firetable is perfect for outdoor entertaining. At 20" tall, the sleek linear style of the Regency Plateau Coffee Table creates the perfect gathering space. Included is a dining leaf that adds functionality as an outdoor table when the fireplace is not in use. The Plateau Firetable collection is crafted from the highest quality materials and durable construction, built to withstand the outdoor elements.


SPECIFICATIONS	NATURAL GAS	PROPANE
Input (BTU)*	49,000	48,000
Turn down to (BTU)*	18,000	15,000





- Propane
- Stainless steel linear burner
- $\circ$  Easy access on/off switch
- Match light ignition system
- $\circ$   $\;$  Safety valve (turns gas off if flame goes out)  $\;$
- $\circ \quad \text{Manual flame height adjustment}$
- Dining leaf adds functionality as an outdoor table when fireplace not in use
- Propane tank access & storage (11 lb tank)
- $\circ$   $\;$  Approved for outdoor installation only  $\;$
- No venting required

- Stainless steel or sunset bronze powder coated top (must choose one)
- Crystals or firebeads in various colors (must choose one)
- Volcanic stones in various colors
- Ceramic driftwood log set
- Seasonal weather cover
- Tempered glass wind shield (4-pc) with seasonal weather cover - recommended
- 4 casters (wheels to replace leveling legs)
- Natural gas conversion kit





## **REGENCY HORIZON<sup>TM</sup>**

# HZO42 Outdoor Gas Fireplace

### DESIGN YOUR OWN OUTDOOR FIREPLACE

The contemporary styling and quality craftsmanship of Regency's popular Horizon series is now available outdoors. Enjoy the drama of beautiful wide-angle flames amplified by a reflective stainless steel body. A tempered glass wind shield maintains the strong flame picture, while the seasonal weather cover (included) protects the fireplace when it's not in use. Choose from a host of fine fire bed selections to create a flame experience as unique as you.

SPECIFICATIONS	NATURAL GAS	PROPANE
Input (BTU)*	44,500	43,500

DIMENSIONS	
Faceplate Width	39-1/2"
Faceplate Height	17"
Viewing Area	449 sq. in.



- Natural gas or propane
- Stainless steel linear burner covered with copper crystals
- $\circ$   $\;$  Stainless steel faceplate with seasonal weather cover  $\;$
- $\circ$   $\;$  Stainless steel heat deflector & inner panels  $\;$
- $\circ$   $\;$  Tempered glass wind shield
- Easy access on/off switch
- Electronic ignition system
- Safety valve (turn gas off if flame goes out)
- Runs on a battery pack, or choose to hardwire directly into household wiring
- Approved for outdoor installation only
- No venting required

- Crystals or firebeads in various colors
- Volcanic stones in various colors
- Ceramic driftwood log set
- River pebbles
- Framing kit
- Hardwire kit





# **REGENCY HORIZON<sup>TM</sup>** | HZO60 Outdoor Gas Fireplace

### REGENCY'S LARGEST OUTDOOR GAS FIREPLACE EVER!

HZO60 is the perfect combination of style and comfort. This impressive 60" outdoor fire feature converts from single-sided to see-through design perspective. Harness the power of 64,000 BTU's to remove the chill from night air so you can enjoy your patio for longer!


SPECIFICATIONS	NATURAL GAS	PROPANE
Input (BTU)*	64,000	62,000
Turn down to (BTU)*	42,000	49,000

DIMENSIONS	
Width	60"
Height	17"
Depth	18"
Viewing Area	1,020 sq. in.



- Natural gas
- Stainless steel linear burner
- Single-sided or see-through design
- Stainless steel inner panels
- $\circ \quad \text{Tempered glass wind shield} \\$
- $\circ$   $\;$  Easy access on/off switch
- $\circ \quad \text{Electronic ignition system} \\$
- Safety valve (turn gas off if flame goes out)
- Runs on a battery pack, or choose to hardwire directly into household wiring
- Approved for outdoor installation only
- No venting required

- Stainless steel faceplate
- Stainless steel finishing trim
- Stainless steel burner cover
- Crystals or firebeads in various colors (must choose one)
- Volcanic stones in various colors
- Ceramic driftwood log set
- Hardwire kit
- Propane conversion kit



**REGENCY PLATEAU® BURNER** | **P**T

# PTO30 Outdoor Gas Burner

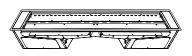
### THE ULTIMATE CUSTOMIZED FIRE FEATURE

For custom applications, the Regency Plateau Outdoor Burner brings the design versatility of a linear stainless steel burner to any outdoor landscape. Whether you are a landscape designer or a homeowner looking to renovate an outdoor living space, the Regency Plateau outdoor burner creates endless design possibilities for your outdoor oasis. This unit is available in 30" (PTO30), or you can install two together to turn it into a 60" burner.

	30"		6	0"
SPECIFICATIONS	NATURAL GAS	PROPANE	NATURAL GAS	PROPANE
Input (BTU)*	50,000	49,000	100,000	98,000
Turn down to (BTU)*	30,000	38,000	60,000	76,000

Two PTO30's connected end to end, shown with wind shield and framing kit.

\* Figure will vary with individual conditions and fuel quality.



**30"** PTO30 burner

**60''** Two PTO30 burners connected end to end



- Natural Gas
- Stainless steel linear burner
- Combine two burners for a more impressive fire feature
- $\circ$  Easy access on/off switch
- Electronic ignition
- Safety valve (turns gas off if flame goes out)
- Runs on a battery pack, or choose to hardwire directly into household wiring
- $\circ$   $\;$  Approved for outdoor installation only  $\;$
- No venting required

- Stainless steel burner cover
- Crystals or firebeads in various colors (must choose)
- Volcanic stones in various colors
- Ceramic driftwood log set
- Tempered glass wind shield (4-pc) with seasonal weather cover recommended
- See-through & table framing kits
- Optional 3pc brushed stainless steel panels (top + sides) for see-through framing kit
- Hardwire kit
- Propane conversion kit





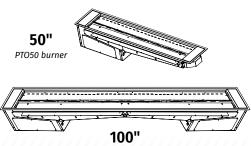
Two PTO50's connected end to end, shown in custom application.


# **REGENCY PLATEAU® BURNER** | PTO50 Outdoor Gas Burner

# CREATE THE BACKYARD OF YOUR DREAMS

Add drama, warmth, and ambiance to your outdoor living space with the PTO50, a 50" linear stainless steel burner that provides the ultimate custom solution! The Regency Plateau outdoor burner series allows you to create a custom fire feature as unique as your outdoor sanctuary. Connect two burners end-to-end to build an impressive 100" custom feature, or connect the 50" burner with our 30" burner for a custom 80" fire feature.

	50"		10	)0"
SPECIFICATIONS	NATURAL GAS	PROPANE	NATURAL GAS	PROPANE
Input (BTU)*	64,000	62,000	128,000	124,000
Turn down to (BTU)*	42,000	49,000	84,000	98,000





- Natural gas
- Stainless steel linear burner
- Combine two burners for a more impressive fire feature
- $\circ$  Easy access on/off switch
- Electronic ignition
- $\circ$   $\;$  Safety valve (turns gas off if flame goes out)  $\;$
- Runs on a battery pack, or choose to hardwire directly into household wiring
- Approved for outdoor installation only
- No venting required

- Stainless steel finishing trim
- Stainless steel burner cover
- Crystals or firebeads in various colors (must choose one)
- Volcanic stones in various colors
- Ceramic driftwood log set
- Tempered glass wind shield (4-pc or 6-pc) with seasonal weather cover - recommended
- Table framing kits
- Hardwire kit
- Propane conversion kit



## **FINISHING OPTIONS**

### **CRYSTALS & FIREBEADS**



Crystals - Black




Crystals - Copper



Firebeads - Black



Firebeads - Caramel Luster



Crystals - Starfire



Firebeads - Glacier Ice

#### **STONES & LOGS**



Volcanic Stones - Gray



**River Pebbles** (HZO42 only)



Volcanic Stones - Tan



Driftwood Ceramic Log Set

### **COFFEE FIRETABLE TOP OPTIONS**



Stainless Steel



Sunset Bronze

### **ADDITIONAL OPTIONS**



Exquisitely finished tempered glass for maximum safety and optimum fire viewing



Matching burner cover protects the burner, when not it use (not available for HZO42)

## **DIY - BURNER**

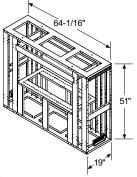
#### 1-2-3 INSTANT FIREPLACE - HZO42



No fireplace? No problem! The Regency steel framing kit allows you to install and finish your outdoor gas fireplace in no time... DIMENSIONS: 60" W x 20" D x 52-1/2" H

### PTO30 SEE-THROUGH FRAMING KIT

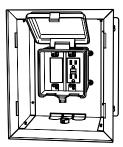


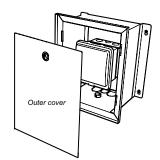


Custom application using the Regency Plateau™ PTO30 burner and see-through framing kit with Stainless Steel Panels.

NOTE: Two ventilation grills are highly recommended for all enclosures. This is to alleviate moisture and allow air to circulate. Minimum recommended size is 20 sq. in. for each grill.

### HARD WIRE KIT



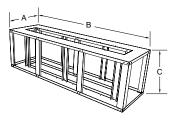


Hard wire kit is perfect for residential or commercial applications. (not available for PTO30CFT)

### TABLE FRAMING KIT

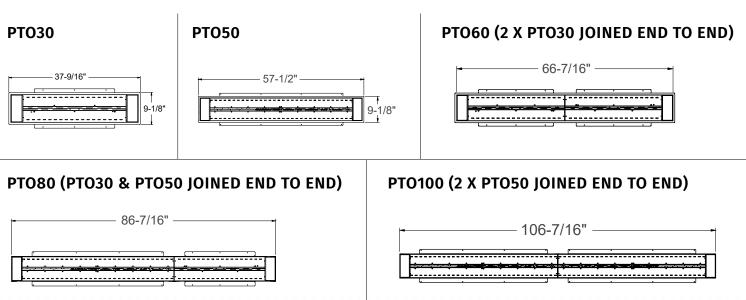


NOTE: Finishing materials are not included with framing kits.



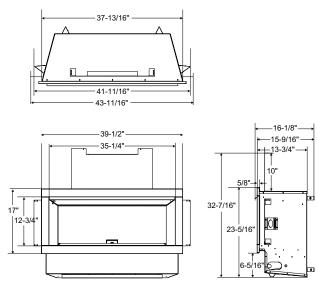
FRAMING	50"	60"
А	24"	24"
В	69"	79"
С	24"	24"

### DIMENSIONS

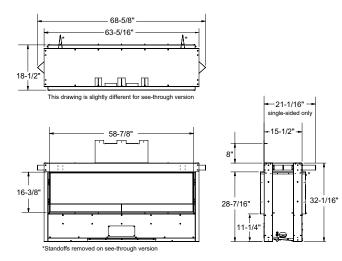


### **REGENCY HORIZON™ HZO42 & HZO60 OUTDOOR FIREPLACES**

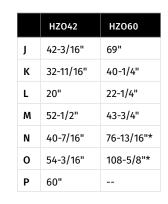
#### **SPECIFICATIONS HZO42**

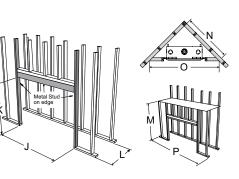


#### SPECIFICATIONS HZO60 Single sided and see-through



#### FRAMING



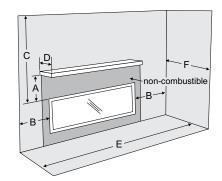


\*Single sided only

Note: Please refer to the manual for specific framing instructions for the see through configuration.

#### CLEARANCES

	HZO42	HZO60*
A (min.)	18"	22"
В	11"	11"
С	36"	36"
D** (max.)	12"	12"
E	57"	86"
F	36"	36"



\* The same clearances apply for the see through configuration.

\*\* With A at 26-1/2" height (HZ042)

\*\* With A at 22" height (HZ060)

NOTE: All product specifications are subject to change without notice. Before installing refer to the relevant product manual for full and up to date information. Manuals can be downloaded from our website www.regency-fire.com

# regency-fire.com

your Regency dealer

©2020 FPI Fireplace Products International Ltd. Regency®, Regency Horizon™ and Regency Plateau® are the registered or proprietary trademarks of FPI Fireplace Products International Ltd. All rights reserved. Printed in Canada (05/20) Part no. 944-406